

1 36" Bosch Stainless Steel Fridge & Freezer

- 2 30" Bosch 5-Burner Gas Cooktop
- 3 21" Broan Hood Fan
- 4 30" Bosch Wall Oven
- 5 24" Bosch Stainless Steel Dishwasher
- 6 18" Thermador Full Height Stainless Steel Wine Fridge
- 7 Panasonic Microwave
- 8 Full Sized Electrolux Stacked Washing Machine & Dryer
- 9 Pantry

| Interior | | | 820 | SF |
|----------|-----|---|-----|----|
| Exterior | 142 | _ | 155 | SF |
| Total | 962 | _ | 975 | SF |

2 Bedroom, 2 Bath



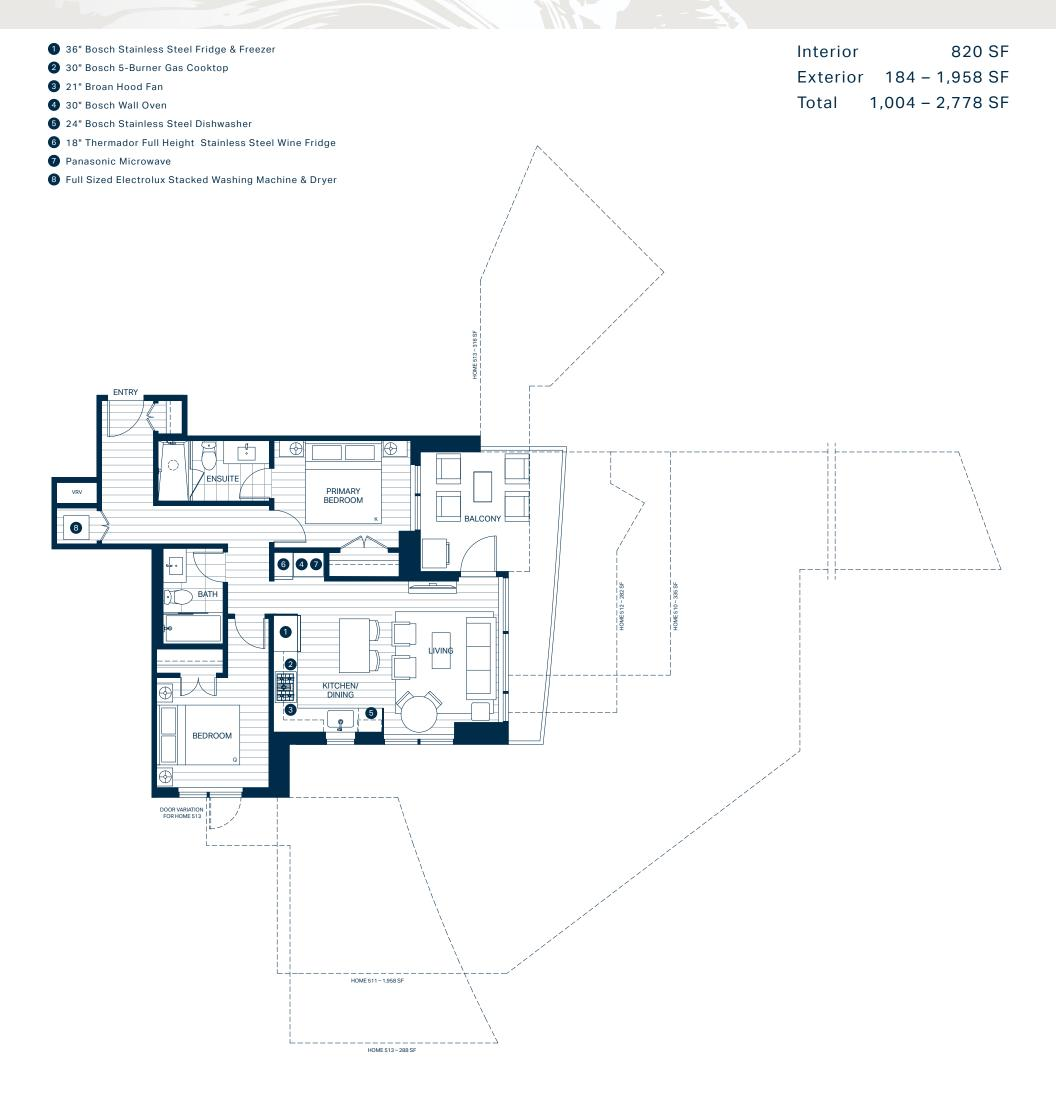


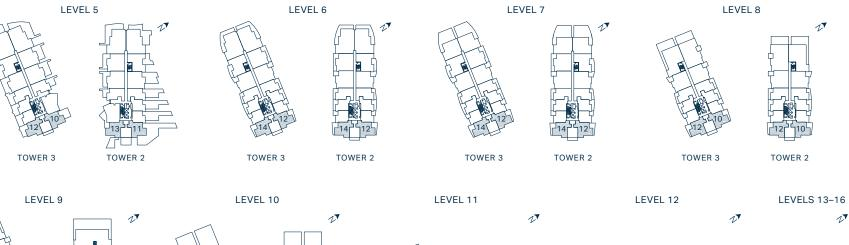
* TOWER 2 BALCONY VARIATIONS: 1001, 1101, 1201, 1301, 1401, 1501, 1601 TOWER 3 BALCONY VARIATIONS: 1004, 1104, 1204

Floor plan may be reversed layout depending on tower and orientation. This is not an offering for sale. Any such offering can only be made after filing a disclosure statement. The builder reserves the right to make changes, modifications or substitutions to the building design, specifications and floor plans should they be necessary. Square footage and room sizes are approximate and actual square footage may vary slightly. E.&O.E.



2 Bedroom, 2 Bath







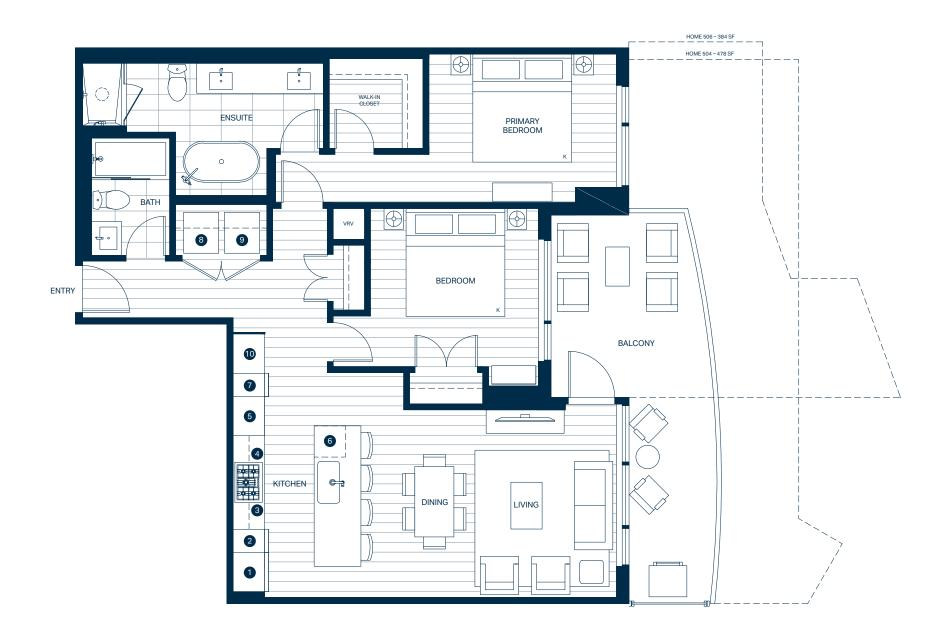
Floor plan may be reversed layout depending on tower and orientation. This is not an offering for sale. Any such offering can only be made after filing a disclosure statement. The builder reserves the right to make changes, modifications or substitutions to the building design, specifications and floor plans should they be necessary. Square footage and room sizes are approximate and actual square footage may vary slightly. E.&O.E.

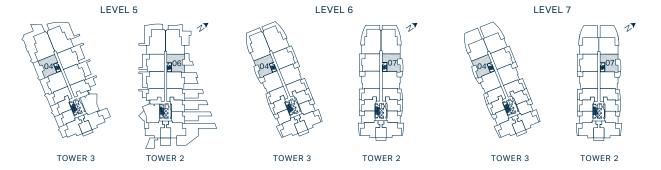
AQUA WATERFRONT VILLAGE

2 Bedroom, 2 Bath

- 1 24" Thermador Integrated Refrigerator
- 2 18" Thermador Integrated Freezer
- **3** 30" Thermador 5-Burner Gas Cooktop
- 4 21" Broan Hood Fan
- **5** 30" Thermador Combination Wall Oven / Speed Oven
- 6 24" Thermador Integrated Dishwasher
- 18" Thermador Full Height Integrated Wine Fridge
- 8 Electrolux Full Sized Washing Machine
- 9 Electrolux Full Sized Dryer
- 10 Pantry

| Interior | | 1,035 | SF |
|----------|---------|-------|----|
| Exterior | 201 | - 478 | SF |
| Total | 1,236 - | 1,513 | SF |





Floor plan may be reversed layout depending on tower and orientation. This is not an offering for sale. Any such offering can only be made after filing a disclosure statement. The builder reserves the right to make changes, modifications or substitutions to the building design, specifications and floor plans should they be necessary. Square footage and room sizes are approximate and actual square footage may vary slightly. E.&O.E.